

## **HERCULES 50000 Heavy Duty Planetary**

# 50,000 lb Rated Line Pull



## FEATURES AND BENEFITS

- Synthetic rope approved - 12 strand (HMPE), commonly
  - known as Dyneema
  - Maximum Winch capacity is 250 ft.
- Less weight • - 20% lighter than the competition Stronger design
- Fast line speed
- Up to 20 ft/min under full load
- Compact design - Optimizes space usage - Increased cable capacity
- Negative draft clutch design
- Ensures positive hold on load Internal air-shift free spool
- Enables remote operations Low temperature shifting
- (down to -40° F/C) Allows for extreme cold
- weather operation High-efficiency gear set
- Optimizes performance

- Superior cable management
- Roller Tensioner
- Improved bird nesting control
- Constant spring force - Adjustable pneumatic force
- Dual adjustable drag brakes
- Two speed motor - 12 or 24 VDC 2-speed shifting
- Reliable control signal
- Fabricated drum - Straight flanges reduce cable climbing
- Cable anchors (2)
- Left and right side
- **Bi-directional winch**
- Flexibility for over or under winding
- Dual cartridges c/b valves for easy rotation change
- Optional high angle roller tensioner - Designed for high angle boom
  - applications

## HERCULES 50000 SPECIFICATIONS

Rated Line Pull (Low Speed)	50,000 lb (22,680 kg)		
Weight (without Cable)	740 lb (336 kg)		
Gear Reduction	51.35:1		

#### **HERCULES 50000 STANDARD DRUM**

Layer of Cable   Rated Line Pull / Layer*   (Low Speed)		1	2	3	4	5	6
		50,000 22,680	41,800 18,960	36,000 16,329	31,600 14,334	28,100 12,746	25,400 11,521
Rated Line Pull / Layer	* Ibs.	25,000	20,900	18,000	15,800	14,050	12,700
(High Speed)	kgs.	11,340	9,480	8,165	7,167	6,373	5,761
Line Speed – Low	FPM	20	22	25	28	31	35
(at 25 GPM)*	(MPM)	6.1	6.7	7.6	8.5	9.4	10.7
Line Speed – High	FPM	40	44	50	56	62	70
(at 25 GPM)*	(MPM)	12.2	13.4	15.2	17.1	18.9	21.3
Cable Capacity*	ft	25	60	100	145	190	250
Standard Drum	m	7.6	18.3	30.5	44.2	57.9	76.2

\*Specifications based on recommended wire rope of .75 inch dia. EIPS cable and 11.9 cu. in./rev. motor at 2900 psi working pressure.

<sup>\*</sup> Use only Ramsey Winch recommended synthetic rope.
– Directional control valve: 3-position, 4-way motor spool. – Winch meets SAE J706.



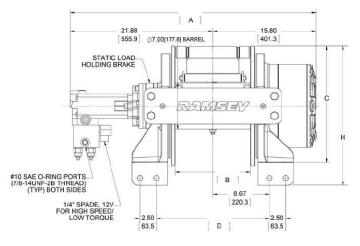


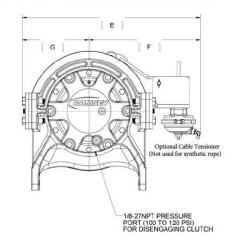
4707 N. Mingo Road, Tulsa, OK 74117 | ramseywinch.com | Phone: 1-800-777-2760

## Hercules 50000 Heavy Duty Planetary

## Rated Line Pull 50,000 lb

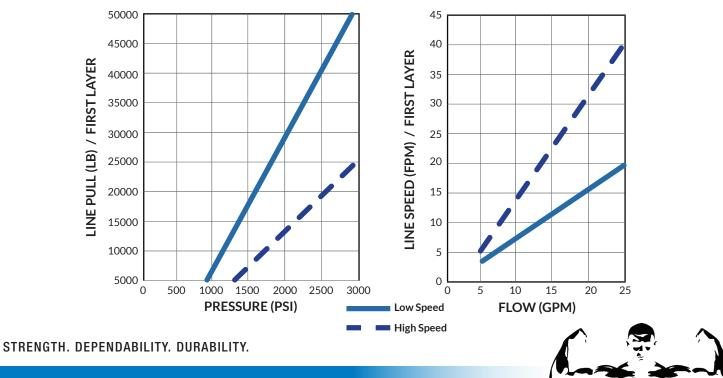






WINCH MODEL	A	<b>B</b>	<b>C</b>	<b>D</b>	E	F	<b>G</b>	H
	INCHES	INCHES	INCHES	INCHES	INCHES	INCHES	INCHES	INCHES
	(mm)	(mm)	(mm)	(mm)	(mm)	(mm)	(mm)	(mm)
Standard Drum	37.68	11.54	18.25	17.34	27.31	17.09	10.22	21.25
	957.2	293.2	463.6	440.4	693.6	434.1	259.6	539.8

#### PERFORMANCE WITH 11.9/5.95 IN<sup>3</sup> 2-SPEED HYDRAULIC MOTOR



4707 N. Mingo Road, Tulsa, OK 74117 | ramseywinch.com | Phone: 1-800-777-2760